# Stranded by Carbon Risk

Prof.dr. Dirk Brounen Tilburg University





We all know about:

- Climate change
- Real estate's CO2 emissions
- Paris, COP21





## Lost in translation

We all know about:

- Climate change
- Real estate's CO2 emissions
- Paris, COP21

## But what does it mean?

- To you
- Today





## Climate policy implications

COP21 means:

- 40% lower gHg emissions by 2030
- 80% lower gHg emissions by 2050

Enforcement in this *data transparent* era comes in various shapes and forms:

BlackRock

**A Fundamental Reshaping of Finance** 

**Climate Risk Is Investment Risk** 

- Tax penalties

- Bans on rent

Climate risk will affect your property values

-> create an additional source of stranded asset risk







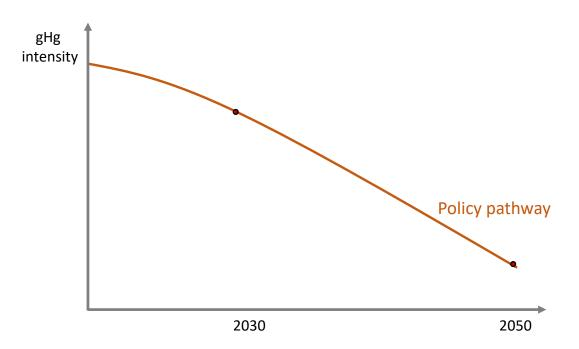


1. We translate long-term policies into clear science based targets

Global -> National

National -> Real estate industry

Real estate industry -> Sectors





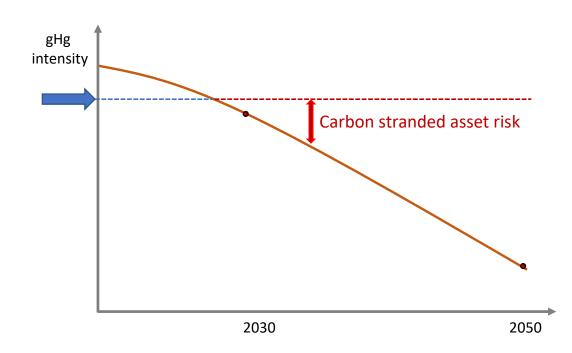
1. We translate long-term policies into clear science based targets

Global -> National

National -> Real estate industry

Real estate industry -> Sectors

2. Position you into the most relevant policy pathway





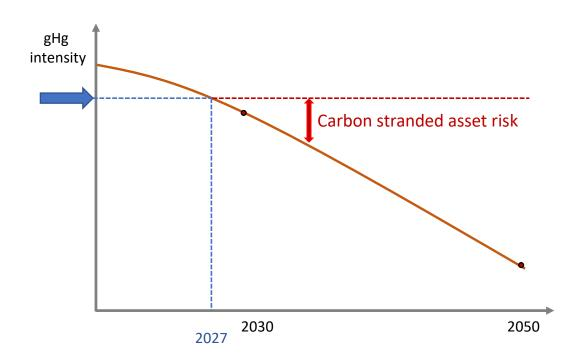
1. We translate long-term policies into clear science based targets

Global -> National

National -> Real estate industry

Real estate industry -> Sectors

- 2. Position you into the most relevant policy pathway
- 3. Determine your time to carbon stranded asset risk exposure





1. We translate long-term policies into clear science based targets

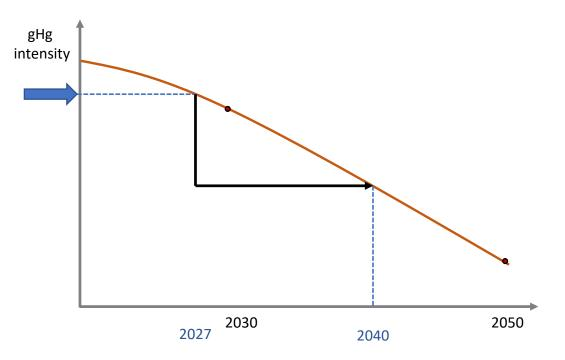
Global -> National

National -> Real estate industry

Real estate industry -> Sectors

- 2. Position you into the most relevant policy pathway
- 3. Determine your time to carbon stranded asset risk exposure

4. Help you consider steps to reduce your stranded carbon risk exposure





## The CRREM tool | getting started

### Core Fund 101

Back to Assessment Portal

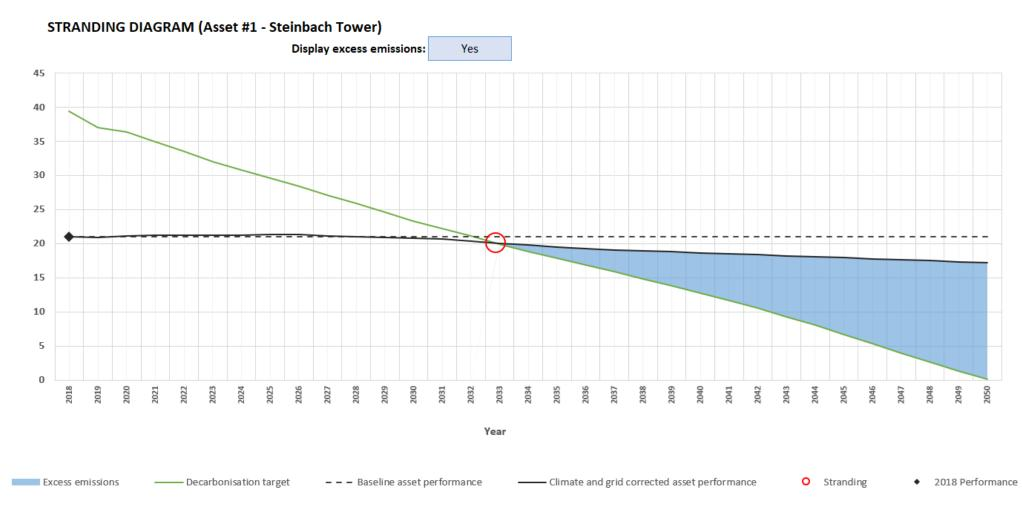
# Load data Add certification data 3 Review data 4 Update assessment Upload from Excel or API Use the GRESB certification tool 3 Review data 4 Sync data to portfolio Search assets Image: Comparison of the terminant of the terminant of the terminant of termin

#### $\degree$ Download the latest exported Excel file

#### Please click here to learn how to avoid duplicate assets.

Prease click here to team now to avoid duplicate assets.						🖉 🛞 🚱 https://videocollege.uvt.nl/Mediasite/Play/d95907b21c4140bbbb168b30fd58189a1d 🗸 🔒 🖸 🛛 Search 🔎 🗸		
Displaying all 2 asset BUILDING		ENERGY	GHG	WATER	WASTE	CRREM Tool Screencast (du × C		
Asset 1 ⊙ Luanda, Angola	Missing Property Type	5	۵	٥	î	B15 • I X ✓ ∬ Disclaimer ✓   ▲ B C D E F G H I J K L M N 0		
Unnamed Row 338	Missing Property Type	9	۵	٥	î	CRREM CARBON RISK REAL ESTATE MONITOR		
+ Add Asset						4 5		
						7   8     9   10     10   10     11   10     12   10     12   10     12   10     12   10     12   10     12   10     12   10     12   10     12   10     13   10     14   10     15   10     16   10     17   10     18   10     19   10     10   10     10   10     11   10     12   10     13   10     14   10     15   10     16   10     17   10     18   10     19   10     10   10     10   10     11   10     12   10     13   10     14   10		
						Disclaimer     All the information. The tool is shared in good faith and for general information purpose only. The application is fire of charge and without any commitment. The CRREM Consortium does not retrieve or archive any of your personal dots or other metei-information. The CRREM Consortium does not retrieve, process, archive, or forward any of your input or output dots. Neither the CRREM consortium does not retrieve or archive any of your personal dots or other metei-information. The CRREM Consortium does not retrieve or archive any of your personal dots or other metei-information. The CRREM Consortium does not retrieve or archive any of your personal dots or other metei-information. The CRREM consortium is members nor the European Commission can help you to receive dots or can be made liable for any inserts of data. Beyond the intended use, all content, images and the resulting data of the tool must not be transmitted to third partie, appropriated or commercially exploited without the CRREM consortium is consent. The tool is utilised at your and the information and its underlying data sets are provided "as is" and neither the European Commission returned for contents or completeness. Any action you be explored and the information without they guarantee for correctness or completeness. Any action you to explore the information you find in this tool, is strictly at your own risk. CRREM will not be liable for any losses and/or damages in connection with the use of our website. By using this tool, you hereby consent to this disclaimer and agree to its terms.		
						Start Targets Input Asset Portfolio Settings Unit Converter Back-end ()   II   Playing 1:38 / 3:36		

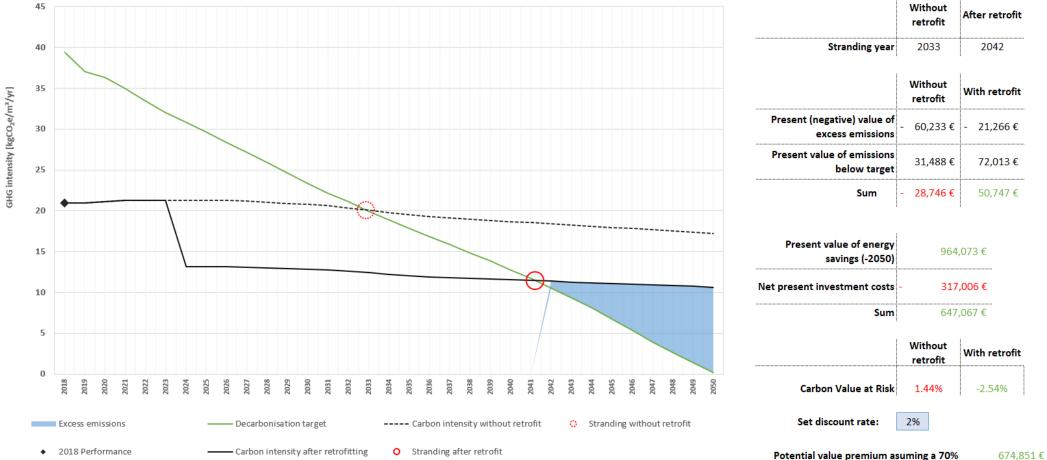
## The CRREM tool | asset stranding diagram





## The CRREM tool | retrofit simulation

Carbon intensity - Stranding diagram with (solid) and without (dashed) retrofit measures (Asset #1 - Steinbach Tower)

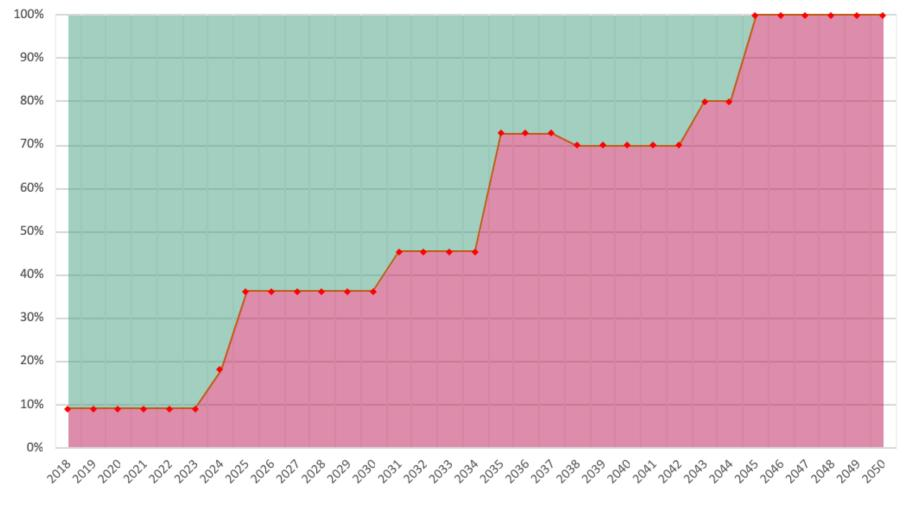


capitalisation of cost savings: (33.74% of GAV)



## The CRREM tool | portfolio analysis

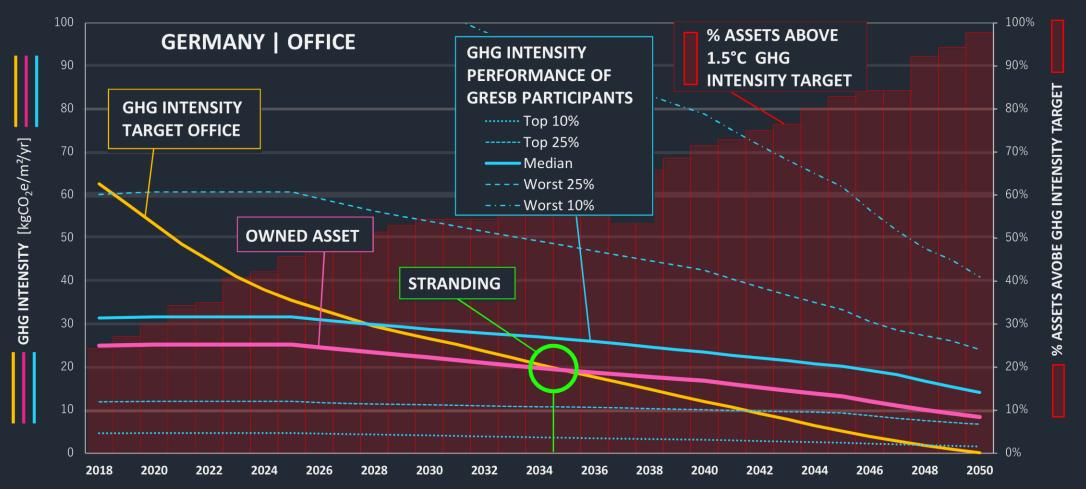
Share of carbon stranded assets





Stranded Non-stranded — Stranded

## The CRREM tool | sector analysis





- 1. Helps you to identify the carbon policy measures, most relevant to you
- 2. Will quantify your exposure to carbon stranded asset risk
- 3. Helps you time retrofits, and align these with future policy implications



## My Oprah moment

All of you can use the CRREM tool, *for free* 



One more thing...

Your investors will also be using the CRREM tool for free

